PANFIELD St Mary's Church Panfield Essex


52' north of the church fourteen yews form a border. The largest had a girth of 2m 10cm (6' 11").







14' SW of the church, this yew had a girth of 3m 20cm (10' 6") at 40cm. This includes vine attached to yew.





The yew grows 14' SW of the church. Girth was 3m 20cm (10' 6") at 40cm.





© Paul Butterworth 13/02/2023